





# Innovative Solutions

The Total Solution In Barrier Systems







01902 499 400



sales@hill-smith.co.uk



hillandsmithvrs.com/hill-smith-barriers/





# Driving safety forward

Hill & Smith Barriers, part of Hill & Smith VRS Ltd has a long history in the manufacture of highway vehicle restraint systems. Hill & Smith had attained the relevant approvals and is a recognised supplier, specified on many global highway projects.

will perform as it was designed and tested, giving engineers

solution to overcome the problems encountered along the them together, whilst redirecting and containing an impacting

Information for all of our products are available on our technical


xtratech.hill-smith.co.uk

## Hill & Smith VRS Limited

Springvale Business & Industrial Park, Bilston, West Midlands WV14 0QL



sales@hill-smith.co.uk





# Hill & Smith Barriers Since 1824

Quality design & manufactured by a respected and established British Company.

# Quick Reference Guide

# Vehicle Restraint Systems

EN1317

Profile	Containment Class	Working Width	No. of Ropes	Line Post Centres	Vehicle Intrusion	Drawing Number
Brifen Wire Rope	N2	W5	3	6.0m	-	PD-CEWRSB155
Brifen Wire Rope	N2	W6	3	8.0m	-	PD-CEWRSB156
Brifen Wire Rope	H1	W5	4	3.2m	VI8	PD-CEWRSB250
Brifen Wire Rope	H2	W8	4	3.2m	VI8	PD-CEWRSB350

Profile	Containment Class	Working Width	Line Post Centres	ISL	Vehicle Intrusion	Drawing Number
StructuGuard - Single Sided	N2	W1 (0.4m)	1.2m	С	-	PD-CEGRSB140
Black Country - Dudley - Single Sided	N2	W1	2m	В	-	PD-CEGRSB122
Black Country - Dudley - Single Sided	N2	W2	3.5m	В	-	PD-CEGRSB121
Black Country - Dudley - Single Sided	N2	W3	4.5m	В	-	PD-CEGRSB123
Black Country - Dudley - Single Sided	N2	W4	6.0m	В	-	PD-CEGRSB120
Black Country - Dudley - Double Sided	N2	W2	3.0m	В	-	PD-CEGRSB153
Black Country - Dudley - Double Sided	N2	W4	6.0m	В	-	PD-CEGRSB165
Black Country - Tipton - Single Sided	L1 (N2/H1)	W4 (W3/W4)	4.0m	В	VI7	PD-CEGRSB205
Black Country - Bilston - Single Sided	H2	W2	1.0m	В	VI3	PD-CEGRSB301
Flexbeam PLUS - Single Sided	N2	W1	1.2m	В	-	PD-CEGRSB100
Flexbeam PLUS - Single Sided	N2	W2	2.0m	В	-	PD-CEGRSB102
Flexbeam PLUS - Single Sided	N2	W3	2.8m	В	-	PD-CEGRSB103
Flexbeam - Single Sided	N2	W5	5.0m	Α	-	PD-CEGRSB105
Flexbeam - Double Sided	N2	W2	1.6m	Α	-	PD-CEGRSB150
Flexbeam - Double Sided	N2	W3	4.0m	Α	-	PD-CEGRSB151
Flexbeam - Double Sided	N2	W4	4.8m	Α	-	PD-CEGRSB152
Hi-Flex - Single Sided	H1	W3	1.6m	В	VI6	PD-CEGRSB201
Hi-Flex - Single Sided	H1	W4	2.0m	В	-	PD-CEGRSB202
SVV2 - Single Sided	H2	W1	2.0m	В	VI2	PD-CEGRSB310
Hi-Flex - Single Sided	H2	W5	2.0m	В	-	PD-CEGRSB300
Hi-Flex - Double Sided	H2	W4	1.6m	Α	-	PD-CEGRSB350
SPR4 - Single Sided	N2	W1	2.0m	В	-	PD-CEGRSB111
SPR4 - Single Sided	N2	W2	2.5m	В	-	PD-CEGRSB112
SPR4 - Single Sided	N2	W3	4.0m	Α	-	PD-CEGRSB113
SPR4 - Single Sided	N2	W4	5.0m	Α	-	PD-CEGRSB114
SPR4 - Double Sided	N2	W4	4.0m	Α	-	PD-CEGRSB160

## **Transitions**

Profile	Description	Containment Class	Working Width	ISL	Drawing Number
Tranzflex 110-170 - Single Sided	N2 S/S FlexBeam to Varley & Guliver Parapet VRS Transition	N2	W2	В	PD-ENGRTR101
Tranzflex 100 - Single Sided	N2 S/S FlexBeam to H1/H2 S/S FlexBeam Plus VRS Transition	N2	W2	В	PD-ENGRTR100
Double Sided FlexBeam to Single Sided FlexBeam PLUS Transition	1. D/S FlexBeam N2W4 to S/S FlexBeam PLUS N2W2 Transition	N2	W4	В	PD-ENGRTR151
Double Sided FlexBeam to Single Sided FlexBeam PLUS Transition	2. D/S FlexBeam N2W2 to S/S FlexBeam N2W4 Transition	N2	W4	В	PD-ENGRTR152
FlexBeam to SVV2 - Single Sided	N2 S/S FlexBeam to H2 S/S SVV2 VRS Transition	N2	W2	В	PD-ENGRTR102
N2-H2 Bilston - Single Sided	N2 S/S VRS to Bilston H2 W2 S/S VRS Transition	N2	W2	В	PD-ENGRTR104
N2 Guardrail to StructuGuard VRS	N2 Single Sided Guardrail to StructuGuard VRS Transition	N2	W1	С	PD-ENGRTR106
Tranzflex 200	N2 D/S FlexBeam to H2 D/S BriFlex VRS Transition	N2	W3	В	PD-ENGRTR150
Bri-Trans	N2 Brifen 4 Rope VRS to N2 S/S OBB Bri-Trans Transition	N2	W6	Α	PD-ENWRTR151
REBLOC to Guardrail	REBLOC to N2 S/S Steel Guardrail Transition	N2	W2	С	PD-ENGRTR105
H2 VRS to Concrete Structure	H2 Single Sided Bilston VRS to Concrete Transition	H2	W1	С	PD-ENGRTR107
Non-Connecting Transition	N2 S/S FlexBeam VRS to Non-Connecting Transition	N2	W1	С	PD-ENGRTR103

# Vehicle Restraint Systems

NCHRP 350

Profile	Containment Level	Working Width	No. of Ropes	Line Post Centres	Vehicle Intrusion	Drawing Number
Brifen Wire Rope	TL3	n/a	3	3.2m	n/a	WR3010-12
Brifen Wire Rope	TL3	n/a	4	3.2m	n/a	WR3005
Brifen Wire Rope	TL3	n/a	4	6.4m	n/a	WR3027
Brifen Wire Rope	TL3	n/a	4	3.2m	n/a	WR3025

# MASH

Profile	Containment Level	Working Width	No. of Ropes	Line Post Centres	Vehicle Intrusion	Drawing Number
Brifen MASH	TL3	n/a	4	2.1 - 6.4m	n/a	PD-MHWRSB250

# **End Terminals**

# EN1317

Profile	Containment Class	No. of Ropes	Length	Impact Severity Level	Drawing Number
Brifen Single Stage Terminal	P4	3	27m	Α	PD-ENWRNEAT052
Brifen Two Stage Terminal	P4	4	11.175m	Α	PD-ENWRNEAT053

Profile	Containment Class	Rating	Length	Impact Severity Level	Drawing Number
Single Sided - Flexbeam	P1	D1.1	12.8m	Α	PD-ENWRNEAT001
Double Sided - Flexbeam	P1	D1.1	12.8m	Α	PD-ENWRNEAT050
ABC - Single Sided	P4	D1.1	12.4m	В	See Xtratech
Trend - Single Sided	P4	D1.1	12.4m	Α	615794/95
Trend - Double Sided	P4	D1.1	8.4m	В	618440/41
Trend - Single Sided	P2	D1.1	4.4m	А	615792/93

# NCHRP 350

Profile	Containment Class	No. of Ropes	Length	Drawing Number
Brifen Terminal	TL3	3	8.0m	WR3040 (Brifen Lite)
Brifen Terminal	TL3	4	8.0m	WR3045
Brifen Terminal	TL4	4	11.2m	WR3042

# MASH

Profile	Containment Class	No. of Ropes	Length	Drawing Number
Brifen MASH	TL3	4	9.730m	PD-MHWRNEAT050-1/2

For further support, please visit our Xtratech or contact our technical team on: +44 (0)1902 499400 or email technical@hill-smith.co.uk

### More products on Xtratech.

# Specialists In Technically Advanced Vehicle Restraint Systems

Hill & Smith Barriers - manufacture and supply specialist vehicle restraint systems throughout the world.

Hill & Smith are driving safety forward with a total solution, be it our Flexbeam VRS family of systems for use on highways, Brifen, the wire rope VRS used in over 30 countries worldwide or our Off Road industrial barriers protecting your property.

Hill & Smith, has vast experience in manufacturing vehicle restraint systems. With a policy to supply quality of service, with tested and proved products, the company has developed a strong reputation in the field of road safety.



# Contents

StructuGuard	
Flexbeam Plus	
Flexbeam	
SPR4	1
High-Containment	1
Transitions	1
Non-Connecting Transition	1
End Terminals	1
Flexguard	1
Brifen VRS	1





# StructuGuard®


# Tested alternative to the existing legacy system.

StructuGuard® is a wall-mounted CE-marked EN1317 tested and approved VRS, featuring Hex Brackets at 1200mm centres and W-beam profiles.

StructuGuard provides an approved alternative to the legacy Open Box Beam (OBB) Hex Bracket system.

Designed specifically for situations where space is constrained, in which the available working width is less than 'W1', and connection into the structure along its length is necessary. Also ideal for applications where the ground adjacent to structures cannot facilitate a post due to ground obstructions or services.

Additionally, there is an EN1317-4 tested and approved transition available, known as the N2 Single Sided Guardrail to StructuGuard VRS Transition. This transition can be used on both the approach and departure ends of the structure to connect to Hill and Smith Infrastructure's N2 guardrail systems.



### **Product Features**


- Singe sided wall mounted VRS, utilising Hex brackets & W-beam profiles
- ✓ Length of Need System tested in accordance with EN1317-2
- Transition is tested in accordance with DD ENV EN1317-4
- Compatible tested transition allows connectivity into Hill & Smith Infrastructure range of VRS

### Length of Need system - StructuGuard

Containment Level	Working Width	Drawing No.	Bracket Spacing	ISL
N2	W1 (0.4 m)	PD- CEGRSB140	1200mm	С

### Transition - N2 Single Sided Guardrail to StructuGuard VRS Transition

Containment Level	Working Width	Drawing No.	Post spacing	ISL
N2	W1 (0.5 m)	PD- ENGRTR106	Varied to avoid 'pocketing' with structure	С



# Flexbeam Plus

# Tight on space shouldn't mean tight on budget!

The Flexbeam ethos of simplicity continues throughout our Flexbeam Plus range of systems. Using the same 'W' beam for continuity and a stronger 'Z/S' post.

With a system that can connect directly into Flexbeam without the need for costly transitions, can be driven, surface mounted, socketed or cast directly into concrete, it really is the 'go-to' product when trying to adhere to target costings.

With the inclusion of the Tranzflex transition the Flexbeam Plus system becomes compliant and connectable to a wide range of Varley & Gulliver Parapet products - providing an end-to-end design solution.







## **Product Features**

- 'W' beam for continuity and stronger 'Z/S' posts
- Can connect into other H&S Guardrail systems
- Posts can be installed on driven, socketed, surface mounted or concrete-in posts
- Compliant and connectable with Varley and Gulliver parapets

### Single sided

Working Width	Drawing No.	Post Spacing	ISL
N2 W1	PD-CEGRSB100	1200mm	В
N2 W2	PD-CEGRSB102	2000mm	В
N2 W3	PD-CEGRSB103	2800mm	В



# Flexbeam

# **Driving Optimal Performance** Through Design Simplicity.

At the heart of our Flexbeam family of products lies an untensioned corrugated beam that continually outperforms its humble design origins.

Developed to assist contractors by having minimal variations in components and a 'child's play' approach to transitioning through containment levels/working widths.

Flexbeam has become the industries first choice due to its speed of installation and ease of stocking when considering legacy maintenance contracts.

### Flexbeam VRS

Flexbeam utilises the 'W' beam profile mounted on 'Z/S' profile posts.

The systems can be installed on driven posts, surface mounted posts, in socketed posts or posts cast directly into concrete.







# **Product Features**

- ✓ Heart of our Flexbeam family tested to EN1317
- Minimal variations in components and 'child's play' approach to transitioning
- Quick and easy installation
- Easy of stocking large quantities
- Posts can be installed on driven, socketed, surface mounted or concrete-in posts

## Single sided

Working Width	Drawing No.	Post Spacing	ISL
N2 W5	PD-CEGRSB105	5000mm	Α

### Double sided

Working Width	Drawing No.	Post Spacing	ISL
N2 W2	PD-CEGRSB150	1600mm	Α
N2 W3	PD-CEGRSB151	4000mm	А
N2 W4	PD-CEGRSB152	4800mm	Α



# SPR4

# Resistance To Snow Removal Class 4 System.

Our SPR4 system extends the effective distance between barrier support posts on all our normal containment levels from W1 to W4.

Specifically designed to offer maximum savings on large scale schemes, our SPR4 system offers an unrivalled installation time due to its common post and beam feature. Containment levels and working widths are traversed with ease by simply altering the post centres and connectivity between existing Flexbeam products and is fully compliant and tested.

With its EN1317 part 5 and CE accreditation, Hill & Smiths SPR4 system will be an added 'tool' in the bag of contractors looking for further commercial savings on larger schemes.

Future stock profiling for clients becomes simple, based on the system's minimal component parts 'one beam - one post' and training is covered under our existing Flexbeam courses.





## **Product Features**

- Extends the effective distance between barrier support posts
- Offers maximum savings on large-scale schemes
- Quick and easy installation
- ✓ Tested to EN1317
- CE accreditation achieved
- Minimal component parts-'one beam-one post'

### Single sided

Drawing No.	Post Spacing	ISL
PD-CEGRSB111	2000mm	В
PD-CEGRSB112	2500mm	В
PD-CEGRSB113	4000mm	Α
PD-CEGRSB114	5000mm	А
	PD-CEGRSB111 PD-CEGRSB112 PD-CEGRSB113	PD-CEGRSB111         2000mm           PD-CEGRSB112         2500mm           PD-CEGRSB113         4000mm

### Double sided

Working Width	Drawing No.	Post Spacing	ISL
N2 W4	PD-CEGRSB160	4000mm	Α

# High-Containment

# Saving Lives and Securing Assets.

We are all too aware of the increasing number of structures, assets and obstacles the designers of today take into consideration when looking at VRS implementation.

Our range offers both single sided and double sided high containment protection from 10,000kg & 13,000Kg vehicles. Offering these systems in either driven, surface mounted, socketed or cast post variants allows the designer & contractor every available installation solution.

Couple this with EN1317 approved & tested transitions into our Flexbeam & Flexbeam Plus systems, we now offer seamless phasing through containment and working widths from start to finish.





# **Product Features**

- Single sided and double sided high containment protection
- ✓ Variable posts for easy and guick installation
- Seamless phasing through containment and working widths

# Single sided

Name	Performance	Drawing No.	Post Spacing	ISL
Hi-Flex	H1W3	PD-CEGRSB201	1.6m	В
Hi-Flex	H1W4	PD-CEGRSB202	2.0m	В
Tipton	H1W1 (L1W4)	PD-CEGRSB205	4.0m	В
SVV2	H2W1	PD-CEGRSB310	2.0m	В
Bilston	H2W2	PD-CEGRSB301	1.0m	В
Hi-Flex	H2W5	PD-CEGRSB300	2.0m	В

### Double sided

Name	Performance	Drawing No.	Post Spacing	ISL
Bri-Flex	H2W4	PD-CEGRSB350	1.6m	Α

# **Transitions**

# Connecting Safely.

The weakest point of any product is the barrier connection. With this in mind our Tranzflex range of approved & tested transitions allows us not only to be confident in our products performance but also to guarantee that vehicles are contained and redirected safely when containment and working widths are changing.

Having been rigorously tested and approved along side Varley & Gulliver's parapet systems, we are one of the few manufacturers who are able to offer designers the confidence of compliant system design from normal to high containment and then into parapet applications.







### N2 Single Sided Transition

Working Width	Description	Drawing No.
Tranzflex 101-170	N2 S/S Flexbeam to V&G Parapet	PD-ENGRTR100
Tranzflex 100	N2 S/S Flexbeam to H1/ H2 S/S Flexbeam	PD-ENGRTR101
Flexbeam Transition	N2 S/S Flexbeam to N2 D/S Flexbeam	FBGA020
Flexbeam to SVV2	N2 S/S Flexbeam to H2 S/S SVV2	PD-ENGRTR102
N2-H2 Bilston	N2 S/S Guardrail to H2 Bilston	PD-ENGRTR104

### N2 Single/Double Sided Brifen Transition

Working Width	Description	Drawing No.
Bri-Flex	N2 Brifen 4 Rope to H1W7 Brifen 4 Rope Transition	PD-ENWRTR150
Bri-Trans	N2 Brifen 4 Rope to N2 S/S OBB	PD-ENWRTR151

### Guardrail to Concrete Transitions

Working Width	Description	Drawing No.
REBLOC to Guardrail	N2 S/S Guardrail to REBLOC	PD-ENGRTR105
H2 to Concrete	H2 Single Sided Bilston VRS to Concrete	PD-ENGRTR107

**Product Features** 

- Tested transitions
- ✓ Vehicles are contained and redirected safely
- Tested along side Varley & Gulliver's parapet systems
- Quick and easy installation

Xtratech Technical Support: xtratech.hill-smith.co.uk

# Non-Connecting **Transition**

# **Containment Achieved Without** Disrupting UK Infrastructure.

The latest innovation by Hill & Smith is a viable highway solution when nothing else suits!

The Non-Connecting transition is tested to EN1317 and its primary function is to replace the use of full height anchors allowing a barrier to be anchored or ended next to infrastructure that cannot have any load transferred to them. Acting as a standalone anchor, the non-connecting transition works in conjunction with the Hill & Smith Flexbeam family of products alongside, masonry parapets, stone bridges, approaching substandard parapets and even ancient monuments.





### **Product Features**

Acting as a stand alone anchor

✓ EN1317 Tested

Only solution when nothing else suits

Compatible with Flexbeam and Flexbeam PLUS

Suitable when none a loadbearing structure is present Single sided

Working Width	Drawing No.	ISL
N2W1	PD-ENGRTR103-1/2	С

# **End Terminals**

# **Compliant Means** From Start To Finish.

Complementing our Flexbeam VRS system we offer P4 and P1 fully tested end terminal solutions.

In addition to this we offer TCB & OBB end terminals all classed as P1.



### **P1 Terminals**

For use on roads with a speed limit of less than 50mph, or departure ends on roads above 50mph (see TD19/06 for guidance). There are two terminals in the Flexbeam range, one single sided and one double sided, both with a class code of D1.1.



### **P4 Terminals**

For use on roads with a speed limit of 50mph and greater (see TD19/06 for guidance).

### We offer two S/S P4 terminals:

- → Trend with a class code of D1.1
- → ABC with a class code of D1.1
- → On Double Sided Trend D/S D1.1

# Flexguard

# Single Sided Retro Fitted Barrier System.

Flexguard is a barrier which hangs beneath all other Flexbeam products, preventing motorcyclists from impacting the posts.


When the barrier is impacted by a vehicle, it is designed to fall to the floor. This does not affect the performance of the barrier and allows it to perform as designed.

## **Product Features**

- Can be fitted to existing barrier systems
- Cost effective solution
- ✓ Low cost installation for both new and existing barriers
- Quick and easy installation







# Brifen

# The Wire Rope Safety System Weaving Itself Around The Globe.

With Brifen's visually striking 'weave' configuration it is easy to see why an increasing number of countries around the world are taking advantage of its performance, speed of installation, lower maintenance lifecycle costs and in certain environments, its ecologically adaptive design.

Developed to EN1317 (including CE certification) Brifen has found itself installed in over 30 countries worldwide such as UK, USA, Australia, Scandinavia, South America and the Middle East.

To allow connection to other barrier systems we have developed a transition (Britranz) which is fully tested to EN1317 and ensures it contains and safely redirects impacting vehicles.

To complete our range we have a variation of Brifen Terminals fully tested and rated to P1 and P4.







## **Product Features**

- Quick and easy installation
- ✓ After impact, fence line stays in an upright position
- ✓ Brifen remains 'in tension' even with the huge local temperature variance between day & night, due to the interwoven design

Working Width	Drawing No.	Post Spacing	No. of Ropes
N2 W5	PD-CEWRSB155	6000mm	3
N2 W6	PD-CEWRSB156	8000mm	3
H1 W5	PD-CEWRSB250	3200mm	4
H2 W8	PD-CEWRSB350	3200mm	4



# Brifen

# The Wire Rope Safety System Weaving Itself Around The Globe.

### NCHRP350 systems

Brifen is available in several designs, all approved by the Federal Highway Administration (FHWA) fully complying with NCHRP350 TL-3 & TL-4 crash testing requirements. There are several types of end treatments FHWA compliant allowing you to choose the system that best meets your specific needs.



Fully compliant to the AASHTO standard for the testing of permanent cable safety barriers, MASH. The latest revision of MASH focuses on the new matrix for testing on slopes allowing for the accurate installation and application of Brifen VRS.

### **Brifen End Terminals**

To support the tested Brifen wire rope systems above, Brifen terminals also achieve TL3 ratings making them suitable to all global applications.







### NCHRP 350 tested and rated

Test Level	Drawing No.	Post Spacing	No. of Ropes
TL3	WR3010-12	3200mm	3
TL3	WR3005	3200mm	4
TL3	WR3027	6400mm	4
TL4	WR3025	3200mm	4

### MASH tested and rated

Profile	Containment Level	Working Width		Line Post Centres		Drawing No.
Brifen MASH	TL3	n/a	4	2.1 - 6.4m	n/a	PD-MH WRSB250

